Conductivity, pH/ORP & Disinfection



W100 Series

Water Treatment Controllers

The W100W series provide an economical and reliable way to keep water treatment programs under control.

Typical Applications

- Wastewater Neutralization & Disinfection
- Food and Beverage Disinfection
- Potable Water Treatment
- Swimming Pools & Spa

- Cooling Tower Biocide Control
- Metal Finishing & Printed Circuit Board
- Irrigation & Fertigation
- RO Systems

KEY BENEFITS

- Large display with icon based programming makes setup easy
- Universal sensor input provides extraordinary flexibility; the same controller can be used with almost any type of sensor needed
- Three pH/ORP/ISE models available for use with amplified electrodes, non-amplified electrodes with a BNC connector or non-amplified electrodes without a connector
- Multiple language support allows simple setup no matter where your business takes you
- Three control outputs allow the controller to be used in more places than other entry level models
- Optional analog (4-20mA) output for recording, datalogging or connector to SCADA systems
- Complete flexibility in the function of each relay
 - On/Off Setpoint
 - Time Proportional Control
 - Pulse Proportional Control (when purchased with 4-20mA or pulse solid state opto outputs)
 - Probe Wash Timer
 - Timer-based activation
 - PID Control (when purchased with 4-20mA or pulse solid state opto outputs)



SPECIFICATIONS

MEASUREMENT PERFORMANCE

	Range			Resolution						Į.	Accuracy						
0.01 Cell Contacting Conductivity	0-300 μS/cm	0.01 μS/cm, 0.0001 mS/cm, 0.001 mS/m, 0.0001 S/m, 0.01 ppm								±	± 1% of reading						
0.1 Cell Contacting Conductivity	0-3,000 μS/cm	0.1 μS/cm, 0.0001 mS/cm, 0.01 mS/m, 0.0001 S/m, 0.1 ppm									±	± 1% of reading					
1.0 Cell Contacting Conductivity	0-30,000 μS/cm	1 μS/cm, 0.001 mS/cm, 0.1 mS/m, 0.0001 S/m, 1 ppm									±	± 1% of reading					
10.0 Cell Contacting Conductivity	0-300,000 μS/cm				10 μS/cm, 0.01 mS/cm, 1 mS/m, 0.001 S/m, 10 ppm									± 1% of reading			
pH -2 to 16 pH units					0.01 pH units									± 0.01% of reading			
ORP/Ion Selective Electrode	RP/Ion Selective Electrode -1500 to 1500 mV				0.1 mV								±	± 1 mV			
Disinfection sensors	-2000 to 1500 mV	0.1 mV								±	± 1 mV						
	0 - 2 ppm to 0 - 20,0	Varies with range and slope								V	Varies with range and slope						
Electrodeless Conductivity 500 - 12,000 μS/cm				1 μS/cm, 0.01 mS/cm, 0.1 mS/m, 0.001 S/m, 1 ppm								±	± 1% of reading				
3,000-40,000 μS/cm				1 μS/cm, 0.01 mS/cm, 0.1 mS/m, 0.001 S/m, 1 ppm								±	± 1% of reading				
10,000-150,000 μS/cm				10 μS/cm, 0.1 mS/cm, 1 mS/m, 0.01 S/m, 10 ppm								±	± 1% of reading				
50,000-500,000 μS/cm					10 μS/cm, 0.1 mS/cm, 1 mS/m, 0.01 S/m, 10 ppm								±	± 1% of reading			
200,000-2,000,000 μS/cm					100 μS/cm, 0.1 mS/cm, 1 mS/m, 0.1 S/m, 100 ppm								±	± 1% of reading			
Temperature	23 to 500°F (-5 to 20	60°C)		0.1°F	1°F (0.1°C)							±	± 1% of reading within range				
Temperature °C 0 10 15	20 25 30	35	40	50	60	70	80	90	100	110	120	130	140	150	160	170	180
Range Multiplier % 181.3 139.9 124.2	111.1 100.0 90.6	82.5	75.5	64.3	55.6	48.9	43.5	39.2	35.7	32.8	30.4	28.5	26.9	25.5	24.4	23.6	22.9

Note: Conductivity ranges above apply at 25°C. At higher temperatures, the range is reduced per the range multiplier chart.

INPUTS

Power

100-240 VAC, 50 or 60 Hz, 7A maximum

Fuse: 6.3 Amp

Digital Input Signals (2)

State-Type

Electrical: Optically-isolated input.

Provides isolated 9V power. Current consumption when input is

closed: 2.3 mA nominal.

Typical response time: <2 seconds

Devices supported: Any isolated dry contact (i.e. relay,

reed switch)

Types: Interlock

Low Speed Counter-Type

Electrical: Optically-isolated input.

Provides isolated 9V power. Current consumption when input is

closed: 2.3 mA nominal.

0-10Hz, 50 msec minimum pulse width

Devices supported: Any device with isolated open drain, open collector, transistor or reed switch

Types: Contacting Flowmeter

High-Speed Counter-Type

Electrical: Optically-isolated input.

Provides isolated 9V power.
Current consumption when input is

closed: 2.3 mA nominal.

0-500Hz, 1.00 msec minimum pulse width

Devices supported: Any device with isolated open drain,

open collector, transistor or reed switch

Types: Paddlewheel Flowmeter

OUTPUTS

Powered Mechanical Relays (0 or 3 model code dependent)

Pre-powered on circuit board switching line voltage

6 A (resistive), 1/8 HP (93W) per relay

All three relays are fused together as one group, total current for this group must not exceed 6A.

OUTPUTS

Dry Contact Mechanical Relays (0,1or3 model code dependent)

6 Å (resistive), 1/8 HP (93W) per relay Dry contact relays are not fuse protected.

Pulse Outputs (0 or 2 model code dependent)

Opto-isolated, solid-state relay, 200mA, 40V DC VLOWMAX = 0.05V @ 18mA

4 - 20 mA (0 or 1 model code dependent)

Internally powered, Fully isolated 600 Ohm max resistive load

Resolution 0.0015% of span, Accuracy \pm 0.5% of reading

MECHANICAL (CONTROLLERS)

Enclosure Material Polycarbonate

Enclosure Rating Certified to UL 50 and UL 50E Type 4X.

IEC 60529 meets IP66

Environmental Conditions Can be installed indoors and outdoors.

Suitable for wet location

Dimensions 11.1" x 8.3" x 5.5"

(282 mm x 211 mm x 140 mm)

Display 5" TFT color display, 800 x 480 pixels

with capacitive touchscreen

Operating Ambient Temp -4 to 131°F (-20 to 55°C) Storage Temperature -4 to 176°F (-20 to 80°C)

Humidity 10 to 90% non-condensing

Pollution Degree 2
Overvoltage Category II

Altitude 2000 m (6560 ft) maximum

AGENCY CERTIFICATIONS

Safety: UL 61010-1:2012 3rd Ed + Rev:2019

CSA C22.2 No. 61010-1:2012 3rd Ed. + U1; U2

IEC 61010-1:2010 3rd Ed. + A1:2016 EN 61010-1:2010 3rd Ed. + A1:2019 BS EN 61010-1:2010 + A1:2019

EMC: IEC 61326-1:2020

EN 61326-1:2013 BS EN 61326-1:2013

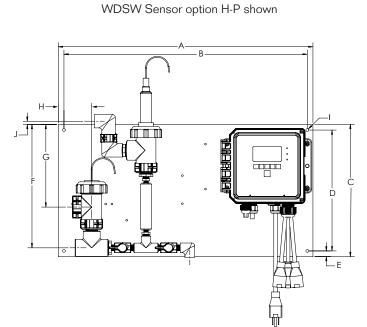
Note: For EN 61000-4-3 Radiated RF Immunity, the controller meets Performance Criteria B. *Class A equipment: Equipment suitable for use in establishments other than domestic, and those directly connected to a low voltage 100-240 VAC) power supply network which supplies buildings used for domestic purposes.

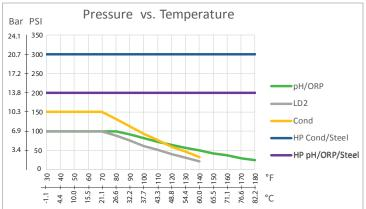
SPECIFICATIONS

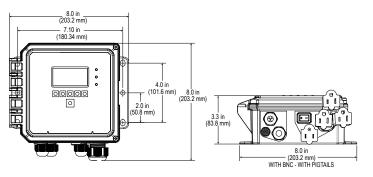
MECHANICAL (SENSORS) (*see graph)

Sensor	Pressure	Temperature	Materials	Process Connections		
Electrodeless conductivity	0-150 psi (0-10 bar)*	CPVC: 20-180°F (-5 to 80°C)* PEEK: 20-190°F (-5 to 88°C)	CPVC, FKM in-line o-ring PEEK, 316 SS in-line adapter	1" NPTM submersion 2" NPTM in-line adapter		
рН	0-100 psi (0-7 bar)* 50-		CPVC, Glass, FKM	1" NPTM submersion		
ORP/Ion Selective Electrode	0-100 psi (0-7 bar)*	32-158°F (0-70°C)*	o-rings, HDPE, Titanium rod, glass-filled PP tee	3/4" NPTF in-line tee		
Contacting conductivity	0-200 psi (0-14 bar)	32-248°F (0-120°C)	316SS, PEEK	3/4" NPTM		
Free Chlorine/Bromine	0-14.7 psi (0-1 bar)	32-113°F (0-45°C)				
Extended pH Range Free Chlorine/Bromine	0-14.7 psi (0-1 bar)	32-113°F (0-45°C)		1/4" NPTF Inlet		
Total Chlorine	0-14.7 psi (0-1 bar)	32-113°F (0-45°C)	PVC, Polycarbonate,			
Chlorine Dioxide	0-14.7 psi (0-1 bar)	32-131°F (0-55°C)	silicone rubber, SS, PEEK, FKM, Isoplast	3/4" NPTF Outlet		
Ozone	0-14.7 psi (0-1 bar)	32-131°F (0-55°C)	- 1 EER, 1 MM, 100 place			
Peracetic Acid	0-14.7 psi (0-1 bar)	32-131°F (0-55°C)	_			
Hydrogen Peroxide	0-14.7 psi (0-1 bar)	32-113°F (0-45°C)	_			
Flow switch manifold	0-150 psi (0-10 bar) up to 100°F (38°C)* 0-50 psi (0-3 bar) at 140°F (60°C)	32-140°F (0-60°C)*	GFRPP, PVC, FKM, Isoplast	3/4" NPTF		

DIMENSIONS







PANEL MOUNTED FLOW SWITCH MANIFOLD DIMENSIONS

	А	В	С	D	Е	F	G	Н	I	J
Tolerances		+/	nm		+	/- 0.3", 8 mr	m	+/- 0.01", 0.25 mm	+/- 0.3", 8 mm	
WPHPW sensor options F, J or K	22.5" 571 mm	21.5" 546 mm	11.75" 298 mm	10.75" 273 mm	0.75" 19 mm	4" 102 mm	1.5" 38 mm	11" 279 mm	0.25" 6.35 mm	
WCNW sensor option E	24" 610 mm	22.5" 571 mm	19" 483 mm	17.5" 445 mm	0.75" 19 mm	14" 356 mm	6" 152 mm	3" 76 mm	0.25" 6.35 mm	
WDSW sensor options H - P	22.5 571 mm	21.5" 546 mm	11.75" 298 mm	10.75" 273 mm	0.50" 13 mm	10.98" 279 mm	7.35" 187 mm	3" 76 mm	0.25" 6.35 mm	0.3" 8 mm

ORDERING INFORMATION

WCNW (Contacting or Electrodeless Conductivity Sensors)

WPHPW (Amplified pH/ORP/ISE Electrodes)

WPHBW (Non-Amplified pH/ORP/ISE Electrodes with BNC) **WPHNW** (Non-Amplified pH/ORP/ISE Electrodes with bare wires)

WDSW (Disinfection Sensors)

RELAYS/WIRING

100H = 3 powered relays, hardwired

100P = 3 powered relays, prewired USA power cord & pigtails

100D = 3 powered relays, prewired DIN power cord, no pigtails

110H = 3 dry relays, hardwired

110P = 3 dry relays, prewired USA power cord, no pigtails

110D = 3 dry relays, prewired DIN power cord, no pigtails

120H = 2 pulse, 1 dry relay, hardwired

120P = 2 pulse, 1 dry relay, prewired with USA power cord, no pigtails

120D = 2 pulse, 1 dry relay, prewired with DIN power cord, no pigtails

ANALOG OUTPUT

N = No analog output

A = One isolated analog (4-20 ma) output

SENSORS (WCNW)

N = No sensor

A = Submersion PEEK electrodeless conductivity, 20 ft cable

B = Submersion CPVC electrodeless conductivity, 20 ft cable

C = Inline PEEK electrodeless conductivity, 20 ft cable

D = Inline CPVC electrodeless conductivity, 20 ft cable

E = Inline CPVC electrodeless conductivity w/FS manifold on panel, 3 ft cable

F = Contacting conductivity, 1.0 cell constant, 100 psi, 10 ft cable

G = Contacting conductivity, 0.1 cell constant, 100 psi, 10 ft cable

H = Contacting conductivity, 10.0 cell constant, 100 psi, 10 ft cable

I = Contacting conductivity, 0.01 cell constant, 100 psi, 10 ft cable

J = Contacting conductivity, 1.0 cell constant, 200 psi, 10 ft cable

K = Contacting conductivity, 0.1 cell constant, 200 psi,10 ft cable

L = Contacting conductivity, 10.0 cell constant, 200 psi,10 ft cable

M = Contacting conductivity, 0.01 cell constant, 200 psi,10 ft cable

SENSORS (WPHPW)

N = No sensor

A = External preamp, 20 ft cable

B = Submersion pH, no ATC, 20 ft cable

C = Submersion pH, with ATC, 20 ft cable

D = Inline pH, no ATC, 20 ft cable

E = Inline pH, with ATC, 20 ft cable

F = Inline pH, with ATC, with FS manifold on panel, 3 ft cable

G = Submersion flat ORP, 20 ft cable

H = Inline flat ORP, 20 ft cable

I = Inline Rod-Style ORP, 20 ft cable

J = Inline flat ORP with FS manifold on panel, 3 ft cable

K = Inline Rod Style ORP w/FS manifold on panel, 3 ft cable



Scan QR code with your smartphone camera for more details!



Relays/Wiring

Analog Output

Sensors

SENSORS (WDSW)

N = No sensor

A = Free chlorine, 0-20 ppm, 20 ft cable

B = CIO2, 0-20 ppm, 20 ft cable

C = Ozone, 0-10 ppm, 20 ft cable

D = PAA, 0-2000 ppm, 20 ft cable

E = Extended pH range free chlorine, 0-20 ppm, 20 ft cable

F = Total chlorine, 0-20 ppm, 20 ft cable

G = Peroxide, 0-2000 ppm, 20 ft cable

H = Free chlorine with manifold on panel, 0-20 ppm, 3 ft cable

I $\,=\,$ CIO2 with manifold on panel, 0-20 ppm, 3 ft cable

J = Ozone with manifold on panel, 0-10 ppm, 3 ft cable

K = PAA with manifold on panel, 0-2000 ppm, 3 ft cable

L = Extended pH range Cl2 with manifold on panel, 0-20 ppm, 3 ft cable

 $M = Total \ chlorine \ with manifold on panel, 0-20 \ ppm, 3 \ ft \ cable$

O = Peroxide with manifold on panel, 0-2000 ppm, 3 ft cable

P = No sensor with manifold on panel, 3 ft cable

SENSORS (WPHBW OR WPHNW)

N = No sensor

METERING PUMPS

The E-Class is the most innovative and comprehensive metering pump product line in the world. Over 50 years of pump experience and a commitment to superior mechanical design has led to development of many industry firsts, including 360 stroke-per-minute technology, IP67 waterproof construction, and the world's highest capacity solenoid metering pumps.



ACCESSORIES

To complete your system, Walchem provides high quality accessories that are required for cooling tower, boiler, potable water, and wastewater applications. All of Walchem's accessories are carefully designed and selected for compatibility with our pumps and controllers to enable our customers to provide a complete system solution.



ABOUT US

Walchem integrates its advanced sensing, instrumentation, fluid pumping and communications technologies to deliver reliable and innovative solutions to the global water treatment market. Our in-house engineering is driven by quality, technology and innovation. For more information on the entire Walchem product line, visit: www.walchem.com

ISO 9001 registered company