# Conductivity, pH/ORP & Disinfection



### **Intuition-6**<sup>™</sup> **Series**

# Water Treatment Controllers

Enjoy unparalleled versatility and a collection of sensors and powerful built-in algorithms for control of chemical metering pumps and valves in a broad range of water treatment applications

#### **KEY BENEFITS**

- Large touchscreen display with icon based programming makes setup easy
- Universal sensor input provides extraordinary flexibility;
   the same controller can be used with almost any type of sensor needed
- Six relay control outputs
- Combination sensor input & analog input board that adds even more flexibility
- Lead/Lag control of relays
- Optional dual analog (4-20 mA) input for Fluorometers or nearly any other process value
- Multiple language support allows simple setup no matter where your business takes you
- Economical wall-mount package for easy installation
- On-screen and web page graphing of sensor values and control output status
- The Intuition-6™ with amperometric chlorine sensors can be used for reporting chlorine residual measurements in accordance with EPA Method 334.0
- Six virtual inputs and six virtual outputs
- Complete flexibility in the function of each relay
- Email alarm messages, datalogs, graphs, or system summary reports
- Ethernet option for remote access via the Internet, LAN, BACnet or Modbus/TCP



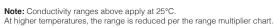


#### **MEASUREMENT PERFORMANCE**

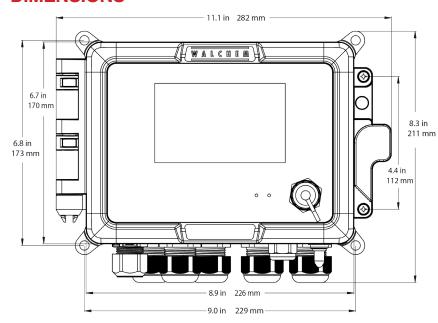
	Range	Resolution	Accuracy
0.01 Cell Contacting Conductivity	0-300 μS/cm	0.01 µS/cm, 0.0001 mS/cm, 0.001 mS/m, 0.0001 S/m, 0.01 ppm	±1% of reading
0.1 Cell Contacting Conductivity	0-3,000 μS/cm	0.1 µS/cm, 0.0001 mS/cm, 0.01 mS/m, 0.0001 S/m, 0.1 ppm	±1% of reading
1.0 Cell Contacting Conductivity	0-30,000 μS/cm	1 μS/cm, 0.001 mS/cm, 0.1 mS/m, 0.0001 S/m, 1 ppm	±1% of reading
10.0 Cell Contacting Conductivity	0-300,000 μS/cm	10 μS/cm, 0.01 mS/cm, 1 mS/m, 0.001 S/m, 10 ppm	±1% of reading
рН	-2 to 16 pH units	0.01 pH units	±0.01% of reading
ORP/Ion Selective Electrode	-1500 to 1500 mV	0.1 mV	±1 mV
Disinfection Sensors	-2000 to 1500 mV	0.1 mV	±1 mV
	0 - 2 ppm to 0 - 20,000 ppm	Varies with range and slope	Varies with range and slope
Electrodeless Conductivity	500 - 12,000 μS/cm	1 μS/cm, 0.01 mS/cm, 0.1 mS/m, 0.001 S/m, 1 ppm	±1% of reading
	3,000-40,000 µS/cm	1 μS/cm, 0.01 mS/cm, 0.1 mS/m, 0.001 S/m, 1 ppm	±1% of reading
	10,000-150,000 μS/cm	10 μS/cm, 0.1 mS/cm, 1 mS/m, 0.01 S/m, 10 ppm	±1% of reading
	50,000-500,000 μS/cm	10 μS/cm, 0.1 mS/cm, 1 mS/m, 0.01 S/m, 10 ppm	±1% of reading
	200,000-2,000,000 μS/cm	100 μS/cm, 0.1 mS/cm, 1 mS/m, 0.1 S/m, 100 ppm	±1% of reading
Temperature	23 to 500°F (-5 to 260°C)	0.1°F (0.1°C)	±1% of reading within range

Temperature °C	Range Multiplier %
0	181.3
10	139.9
15	124.2
20	111.1
25	100.0
30	90.6
35	82.5
40	75.5
50	64.3
60	55.6
70	48.9

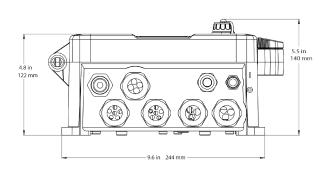
Temperature °C	Range Multiplier %
80	43.5
90	39.2
100	35.7
110	32.8
120	30.4
130	28.5
140	26.9
150	25.5
160	24.4
170	23.6
180	22.9



#### **DIMENSIONS**







#### **INPUTS**

#### Power

100 to 240 VAC +/- 10%, 50 or 60 Hz, 7 A maximum Fuse: 6.3 A

#### **Sensor Input Signals**

(0, 1 or 2 depending on model code)

Contacting Conductivity: 0.01, 0.1, 1.0, or 10.0 cell constant, or Electrodeless Conductivity (not available on the combination sensor/analog input card) or Disinfection or Amplified pH, ORP, or Ion Selective Electrode which requires a preamplified signal. ±5VDC power available for external preamps. Walchem WEL or WDS series pH/ORP sensors recommended. Each sensor input card contains a temperature input. Temperature: 100 or 1000 ohm RTD, 10K or 100K Thermistor

#### Analog (4-20 mA) Sensor Input

(0, 1, 2 or 4 depending on model code)

2-wire loop powered and self-powered transmitters supported 3-wire and 4-wire transmitters supported

Each dual sensor input board has two channels:

Channel 1, 130 ohm input resistance and Channel 2, 280 ohm input resistance. The combination input board has one channel, 280 ohm input resistance.

Available Power: One independently isolated 24 VDC  $\pm 15\%$  supply per channel. 2.0 W (83 mA at 24 VDC) maximum for each channel. Total power consumption for all channels is 2 to 8 W depending on the maximum ambient temperature:

(See Power Budget graph on pg 5)

#### **Digital Input Signals (6):**

State-Type Digital Inputs

Electrical: Optically isolated and providing an electrically isolated 9V power with a nominal 2.3mA current when the digital input switch is closed.

Typical response time: < 2 seconds.

Devices supported: Any isolated dry contact

(i.e. relay, reed switch)
Types: Interlock

#### **Low Speed Counter-Type Digital Inputs**

Electrical: Optically isolated and providing an electrically isolated 9V power with a nominal 2.3mA current when the digital input switch is closed, 0-10 Hz, 50 msec minimum width. Devices supported: Any device with isolated open drain, open collector, transistor or reed switch.

Types: Contacting Flowmeter

#### **High Speed Counter-Type Digital Inputs**

Electrical: Optically isolated and providing an electrically isolated 9V power with a nominal 2.3mA current when the digital input switch is closed, 0-500 Hz, 1.00 msec minimum width. Devices supported: Any device with isolated open drain, open collector, transistor or reed switch.

Types: Paddlewheel Flowmeter

#### **OUTPUTS**

#### **Powered Mechanical Relays**

(0 or 6 model code dependent)
Pre-powered on circuit board switching line voltage
All relays are fused together as one group, total current
must not exceed 6A (resistive), 1/8 HP (93W)

#### **Dry Contact Mechanical Relays**

(0, 2 or 4 model code dependent) 6 A (resistive), 1/8 HP (93W)

Dry contact relays are not fuse protected.

**Pulse Outputs** (0, 2 or 4 model code dependent) Opto-isolated, solid-state relay, 200mA, 40V DC VLOWMAX = 0.05V @ 18mA

4 - 20 mA (0 or 2 model code dependent)

Internally powered, fully isolated 600 Ohm max resistive load Resolution 0.0015% of span Accuracy ± 0.5% of reading

#### **Ethernet**

10/100 802.3-2005 Auto MDIX support Auto Negotiation

#### **USB**

Connector: Type A receptacle Speed: High speed (480 Mbit)

Power: 0.5 A maximum

#### **AGENCY CERTIFICATIONS**

**Safety:** UL 61010-1:2012 3rd Ed + Rev:2019

CSA C22.2 No. 61010-1:2012 3rd Ed. + U1; U2

IEC 61010-1:2010 3rd Ed. + A1:2016 EN 61010-1:2010 3rd Ed. + A1:2019 BS EN 61010-1:2010 + A1:2019

**EMC:** IEC 61326-1:2020

EN 61326-1:2013 BS EN 61326-1:2013

Note: For EN 61000-4-3 Radiated RF Immunity, the controller meets Performance Criteria B. "Class A equipment: Equipment suitable for use in establishments other than domestic, and those directly connected to a low voltage 100-240 VAC) power supply network which supplies buildings used for domestic purposes.

#### MECHANICAL (CONTROLLER)

**Enclosure Material** Polycarbonate

**Enclosure Rating** Certified to UL 50 and UL 50E Type 4X.

IEC 60529 meets IP66

**Environmental Conditions** Can be installed indoors and outdoors.

Suitable for wet location

**Dimensions** 11.1" x 8.3" x 5.5" (282 mm x 211 mm x 140 mm)

**Display** 5" TFT color display, 800 x 480 pixels

with capacitive touchscreen

Operating Ambient Temp -4 to 131°F (-20 to 55°C)

Storage Temperature -4 to 176°F (-20 to 80°C)

Humidity -4 to 176°F (-20 to 80°C)

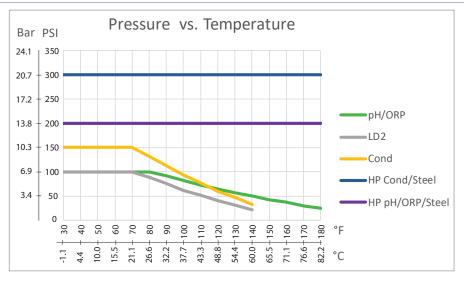
10 to 90% non-condensing

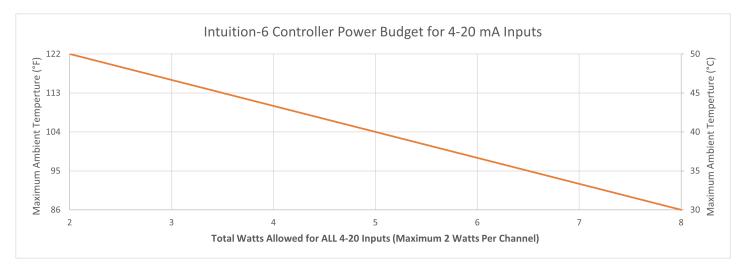
Pollution Degree 2
Overvoltage Category

Altitude 2000 m (6560 ft) maximum

#### MECHANICAL (SENSORS) (\*see graph)

Sensor	Pressure	Temperature	Materials	<b>Process Connections</b>
Electrodeless Conductivity	0-150 psi (0-10 bar)*	CPVC: 32-158°F (0 to 70°C)* PEEK: 32-190°F (0 to 88°C)	CPVC, FKM in-line o-ring PEEK, 316 SS in-line Adapter	1" NPTM submersion 2" NPTM in-line adapter
рН	0-100 psi (0-7 bar)*	50-158°F (10-70°C)*	CPVC, Glass, FKM	1" NPTM submersion
ORP	0-100 psi (0-7bar)*	32-158°F (0-70°C)*	o-rings, HDPE, Titanium Rod, glass-filled PP tee	3/4" NPTF in-line tee
Contacting Conductivity (Condensate)	0-200 psi (0-14 bar)	32-248°F (0-120°C)	316SS, PEEK	3/4" NPTM
Contacting Conductivity Graphite (Cooling Tower)	0-150 psi (0-10 bar)*	32-158°F (0-70°C)*	Graphite, Glass-filled PP, FKM o-ring	3/4" NPTM
Contacting Conductivity SS (Cooling Tower)	0-150 psi (0-10 bar)*	32-158°F (0-70°C)*	316SS, Glass-filled PP, FKM o-ring	3/4" NPTM
Contacting Conductivity (Boiler)	0-250 psi (0-17 bar)	32-401°F (0-205°C)	316SS, PEEK	3/4" NPTM
Contacting Conductivity (High Pressure Tower)	0-300 psi (0-21 bar)*	32-158°F (0-70°C)*	316SS, PEEK	3/4" NPTM
pH (High Pressure)	0-300 psi (0-21 bar)*	32-275°F (0-135°C)*	Glass, Polymer, PTFE, 316SS, FKM	1/2" NPTM gland
ORP (High Pressure)	0-300 psi (0-21 bar)*	32-275°F (0-135°C)*	Platinum, Polymer, PTFE, 316SS, FKM	1/2" NPTM gland
Free Chlorine/Bromine	0-14.7 psi (0-1 bar)	32-113°F (0-45°C)		
Extended pH Range Free Chlorine/Bromine	0-14.7 psi (0-1 bar)	32-113°F (0-45°C)	_	
Total Chlorine	0-14.7 psi (0-1 bar)	32-113°F (0-45°C)	PVC, Polycarbonate,	1/4" NPTF Inlet
Chlorine Dioxide	0-14.7 psi (0-1 bar)	32-131°F (0-55°C)	Silicone Rubber, SS, PEEK, FKM, Isoplast	3/4" NPTF Outlet
Ozone	0-14.7 psi (0-1 bar)	32-131°F (0-55°C)		
Peracetic Acid	0-14.7 psi (0-1 bar)	32-131°F (0-55°C)	_	
Hydrogen Peroxide	0-14.7 psi (0-1 bar)	32-113°F (0-45°C)	_	
Flow Switch Manifold	0-150 psi (0-10 bar) up to 100°F (38°C)* 0-50 psi (0-3 bar) at 140°F (60°C)	32-140°F (0-60°C)*	GFRPP, PVC, FKM, Isoplast	3/4" NPTF
Flow Switch Manifold (High Pressure)	0-300 psi (0-21 bar)*	32-158°F (0-70°C)*	Carbon Steel, Brass, 316SS, FKM	3/4" NPTF
Turner Little Dipper 2	0-100 psi (0-7 bar)*	32-122°F (0-50°C)*	PVC, GRFPP, FKM	3/4" NPTF in-line tee
Pyxis ST-500, 588, 590	0-100 psi (0-7 bar)*	40-104°F (4-40°C)*	CPVC, Quartz, FKM	3/4" NPTF in-line tee
Pyxis ST-765SS	0-100 psi (0-7 bar)	40-120°F (4-49°C)	304SS, 316SS, Glass, Gold, Platinum, CPVC, PTFE	See FR-50 or FR-300+
Pyxis FR-50	7.25-30 psi (0.5-2 bar)	40-120°F (4-49°C)	CPVC, PVC, PE, PMMA, 304SS, POM, NBR	1/4" OD PE tubing Inlet 2 x 20 mm ID hose barb Outlet
Pyxis FR-300+	7.25-30 psi (0.5-2 bar)	40-120°F (4-49°C)	PVC, POM, ABS, 316SS, PEEK, PET, NBR	3/8" OD tubing fittings





#### **ORDERING INFORMATION**

WBL6 (Boiler Controller)
 WPH6 (pH Controller)
 WCN6 (Conductivity Controller)
 WDS6 (Disinfectant Controller)
 WPD6 (Pyxis Oxidizer + pH Controller)

WBL6 WCT6 RELAYS/WIRING **POWER CORD** INPUT BOARD **ANALOG OUTPUTS ETHERNET** SENSOR MOUNTING SENSORS WPH6 WDS6 Р Р A00 AA M **BDNN** WCN6 WPD6

RELAY	/S/WIRING
000	6 powered relays
100	2 powered 4 dry relays
200	2 opto 4 dry relays
400	4 opto 2 dry relays
A00	6 powered relays with USA pigtails prewired
B00	2 powered relays with USA pigtails prewired, 4 dry relays
C00	2 opto relays with 20 ft. pulse cables, 4 dry relays
D00	4 opto relays with 20 ft. pulse cables, 2 dry relays
POWE	R CORD
В	Brazil power cord
D	DIN power cord
Н	Hardwired - No power cord
Р	USA power cord
INPUT	BOARD (Choose 2 in alphabetical order)
Α	One sensor input board
В	One dual analog input board
С	One combination sensor/analog input board
N	No sensor input board
ANALO	OG OUTPUTS
N	No analog outputs
А	One dual isolated analog output card
ETHEF	RNET
N	No Ethernet
F	Ethernet board
	Ethernet board with Modbus TCP + BACnet

WOT	
WC I,	WPH SENSOR MOUNTING
N	No Flow Switch, No mounting hardware, No Sensors
S	No Flow Switch, Submersion Sensors, 20 foot cables
ı	No Flow Switch, Inline Sensors, 20 foot cables
L	Loose Flow Switch Manifold, 20 foot cables, Low Pressure
Р	Flow Switch Manifold on Panel, 3 foot cables, Low Pressure
F	Loose Flow Switch Manifold, 4 foot cable, High Pressure
Н	Flow Switch Manifold on Panel, 4 foot cables, High Pressure
WDS	SENSOR MOUNTING
N	No Flow Switch, No mounting hardware, No Sensors
I	No Flow Switch, Inline Sensors, 20 foot cables
L	Loose Flow Switch Manifold, 20 foot cables, Low Pressure
Р	Flow Switch Manifold on Panel, 3 foot cables, Low Pressure
WCN	SENSOR MOUNTING
WCN N	SENSOR MOUNTING  No Flow Switch, No mounting hardware, No Sensors
N	No Flow Switch, No mounting hardware, No Sensors
N S	No Flow Switch, No mounting hardware, No Sensors No Flow Switch, Submersion Sensors
N S I	No Flow Switch, No mounting hardware, No Sensors No Flow Switch, Submersion Sensors
N S I	No Flow Switch, No mounting hardware, No Sensors  No Flow Switch, Submersion Sensors  No Flow Switch, Inline Sensors
N S I	No Flow Switch, No mounting hardware, No Sensors No Flow Switch, Submersion Sensors No Flow Switch, Inline Sensors  SENSOR MOUNTING
N S I WBL	No Flow Switch, No mounting hardware, No Sensors No Flow Switch, Submersion Sensors No Flow Switch, Inline Sensors  SENSOR MOUNTING
N S I WBL	No Flow Switch, No mounting hardware, No Sensors No Flow Switch, Submersion Sensors No Flow Switch, Inline Sensors  SENSOR MOUNTING  APPLICABLE SEE SENSOR OPTIONS
N S I WBL NOT A	No Flow Switch, No mounting hardware, No Sensors No Flow Switch, Submersion Sensors No Flow Switch, Inline Sensors  SENSOR MOUNTING APPLICABLE SEE SENSOR OPTIONS  SENSOR MOUNTING
N S I WBL NOT A	No Flow Switch, No mounting hardware, No Sensors No Flow Switch, Submersion Sensors No Flow Switch, Inline Sensors  SENSOR MOUNTING PPLICABLE SEE SENSOR OPTIONS  SENSOR MOUNTING No Flow Switch, No mounting hardware, No Sensors

#### **ORDERING INFORMATION**

**WPH6** (pH Controller)

WBL6 (Boiler Controller) WCT6 (Cooling Tower Controller) WDS6 (Disinfectant Controller) **WCN6** (Conductivity Controller)

**WPD6** (Pyxis Oxidizer + pH Controller)

WBL6 WCT6 WPH6 WDS6 WCN6 WPD6

RELAYS/WIRING POWER CORD INPUT BOARD ANALOG	OUTPUTS ETHERNET - SENSOR MOUNTING SENSORS

B Flat surface WEL pH, with Pt1000 ATC C Flat surface WEL pH, No ATC D Rod Style WEL ORP E Flat surface WEL ORP F Flat surface WEL ORP, 4-20 mA G Rod Style WEL ORP, 4-20 mA H Flat surface WEL ORP, 4-20 mA N No Sensor X Dual low presure manifold** Order 102029 or 102963 electrodes separately. These sensors are allowed with high pressure manifold sensor mounting 'Order WEL electrode(s) and Preamplifier housing(s) separately, for L or P mounting style only  VCT SENSORS Choose 4 in alphabetical order, except N last) A Graphite contacting conductivity B 316SS contacting conductivity C Electrodeless conductivity*** D High pressure contacting conductivity for Makeup water, threaded mounting adapter F Flat surface WEL pH, No ATC G High pressure pH, No ATC* H Rod Style WEL ORP I Flat surface WEL ORP J High pressure ORP* K Free Chlorine, 20 ppm, extended pH range membrane-style* L Chlorine Dioxide 0-20 ppm mebrane-style** M Little Dipper 2, 0-200 ppb PTSA** (Analog) N No Sensor P Pyxis PTSA** (Analog) S Disinfection, membrane-style, No Sensor T Pyxis Tagged Polymer (Analog) V Flat surface WEL ORP, 4-20 mA (Analog) W Rod Style WEL ORP, 4-20 mA (Analog) If a high pressure manifold for H is selected, only Hi P Sensors and Makeup available.	Α	SENSORS (Choose 4 in alphabetical order)  External pH/ORP Preamplifier, no sensor*
C Flat surface WEL pH, No ATC D Rod Style WEL ORP E Flat surface WEL DRP F Flat surface WEL DRP, 4-20 mA G Rod Style WEL ORP, 4-20 mA H Flat surface WEL ORP, 4-20 mA N No Sensor X Dual low presure manifold** Order 102029 or 102963 electrodes separately. These sensors are allowed with high pressure manifold sensor mounting forder WEL electrode(s) and Preamplifier housing(s) separately, for L or P mounting style only  VCT SENSORS Choose 4 in alphabetical order, except N last) A Graphite contacting conductivity B 316SS contacting conductivity C Electrodeless conductivity*** D High pressure contacting conductivity* Graphite contacting conductivity for Makeup water, threaded mounting adapter F Flat surface WEL pH, No ATC* H Rod Style WEL ORP I Flat surface WEL ORP J High pressure ORP* K Free Chlorine, 20 ppm, extended pH range membrane-style* L Chlorine Dioxide 0-20 ppm mebrane-style** M Little Dipper 2, 0-200 ppb PTSA** (Analog) N No Sensor P Pyxis PTSA** (Analog) S Disinfection, membrane-style, No Sensor T Pyxis Tagged Polymer (Analog) V Flat surface WEL DR, 4-20 mA (Analog) W Rod Style WEL ORP, 4-20 mA (Analog) If a high pressure manifold for H is selected, only Hi P Sensors and Makeup available. Dipper, Pyxis, Chlorine, ClO2, Disinfection Sensors NOT		
D Rod Style WEL ORP E Flat surface WEL DRP F Flat surface WEL DRP, 4-20 mA G Rod Style WEL ORP, 4-20 mA H Flat surface WEL ORP, 4-20 mA N No Sensor X Dual low presure manifold** Order 102029 or 102963 electrodes separately. These sensors are allowed with high pressure manifold sensor mounting 'Order WEL electrode(s) and Preamplifier housing(s) separately, for L or P mounting style only  VCT SENSORS Choose 4 in alphabetical order, except N last) A Graphite contacting conductivity B 316SS contacting conductivity C Electrodeless conductivity*** D High pressure contacting conductivity for Makeup water, threaded mounting adapter F Flat surface WEL pH, No ATC G High pressure pH, No ATC* H Rod Style WEL ORP I Flat surface WEL ORP J High pressure ORP* K Free Chlorine, 20 ppm, extended pH range membrane-style* L Chlorine Dioxide 0-20 ppm mebrane-style** M Little Dipper 2, 0-200 ppb PTSA** (Analog) N No Sensor P Pyxis PTSA** (Analog) S Disinfection, membrane-style, No Sensor T Pyxis Tagged Polymer (Analog) U Pyxis PTSA + Tagged Polymer (2 Analog) V Flat surface WEL ORP, 4-20 mA (Analog) If a high pressure manifold for H is selected, only Hi P Sensors and Makeup available. * Dipper, Pyxis, Chlorine, ClO2, Disinfection Sensors NOT		
Flat surface WEL ORP F Flat surface WEL pH, 4-20 mA G Rod Style WEL ORP, 4-20 mA H Flat surface WEL ORP, 4-20 mA N No Sensor X Dual low presure manifold** Order 102029 or 102963 electrodes separately. These sensors are allowed with high pressure manifold sensor mounting "Order WEL electrode(s) and Preamplifier housing(s) separately, for L or P mounting style only  WCT SENSORS Choose 4 in alphabetical order, except N last) A Graphite contacting conductivity B 316SS contacting conductivity C Electrodeless conductivity*** D High pressure contacting conductivity for Makeup water, threaded mounting adapter F Flat surface WEL pH, No ATC G High pressure pH, No ATC* H Rod Style WEL ORP I Flat surface WEL ORP J High pressure ORP* K Free Chlorine, 20 ppm, extended pH range membrane-style* L Chlorine Dioxide 0-20 ppm mebrane-style** M Little Dipper 2, 0-200 ppb PTSA** (Analog) N No Sensor P Pyxis PTSA** (Analog) S Disinfection, membrane-style, No Sensor T Pyxis Tagged Polymer (Analog) V Flat surface WEL ORP, 4-20 mA (Analog) W Rod Style WEL ORP, 4-20 mA (Analog) If a high pressure manifold for H is selected, only Hi P Sensors and Makeup available. * Dipper, Pyxis, Chlorine, ClO2, Disinfection Sensors NOT		·
F Flat surface WEL pH, 4-20 mA  G Rod Style WEL ORP, 4-20 mA  H Flat surface WEL ORP, 4-20 mA  N No Sensor  X Dual low presure manifold**  Order 102029 or 102963 electrodes separately. These sensors are allowed with high pressure manifold sensor mounting *Order WEL electrode(s) and Preamplifier housing(s) separately, for L or P mounting style only  WCT SENSORS  Choose 4 in alphabetical order, except N last)  A Graphite contacting conductivity  B 316SS contacting conductivity  C Electrodeless conductivity***  D High pressure contacting conductivity for Makeup water, threaded mounting adapter  F Flat surface WEL pH, No ATC  G High pressure pH, No ATC*  H Rod Style WEL ORP  I Flat surface WEL ORP  J High pressure ORP*  K Free Chlorine, 20 ppm, extended pH range membrane-style*  L Chlorine Dioxide 0-20 ppm mebrane-style**  M Little Dipper 2, 0-200 ppb PTSA** (Analog)  N No Sensor  P Pyxis PTSA** (Analog)  S Disinfection, membrane-style, No Sensor  T Pyxis Tagged Polymer (Analog)  V Flat surface WEL DRP, 4-20 mA (Analog)  W Rod Style WEL ORP, 4-20 mA (Analog)  If a high pressure manifold for H is selected, only Hi P Sensors and Makeup available.  * Dipper, Pyxis, Chlorine, ClO2, Disinfection Sensors NOT		-
G Rod Style WEL ORP, 4-20 mA H Flat surface WEL ORP, 4-20 mA N No Sensor X Dual low presure manifold** Order 102029 or 102963 electrodes separately. These sensors are allowed with high pressure manifold sensor mounting *Order WEL electrode(s) and Preamplifier housing(s) separately, for L or P mounting style only  WCT SENSORS Choose 4 in alphabetical order, except N last) A Graphite contacting conductivity B 316SS contacting conductivity C Electrodeless conductivity*** D High pressure contacting conductivity for Makeup water, threaded mounting adapter F Flat surface WEL pH, No ATC G High pressure pH, No ATC* H Rod Style WEL ORP I Flat surface WEL ORP J High pressure ORP* K Free Chlorine, 20 ppm, extended pH range membrane-style* L Chlorine Dioxide 0-20 ppm mebrane-style** M Little Dipper 2, 0-200 ppb PTSA** (Analog) N No Sensor P Pyxis PTSA** (Analog) S Disinfection, membrane-style, No Sensor T Pyxis Tagged Polymer (Analog) U Pyxis PTSA + Tagged Polymer (2 Analog) V Flat surface WEL ORP, 4-20 mA (Analog) If a high pressure manifold for H is selected, only Hi P Sensors and Makeup available. * Dipper, Pyxis, Chlorine, ClO2, Disinfection Sensors NOT		
H Flat surface WEL ORP, 4-20 mA N No Sensor X Dual low presure manifold** Order 102029 or 102963 electrodes separately. These sensors are allowed with high pressure manifold sensor mounting *Order WEL electrode(s) and Preamplifier housing(s) separately, for L or P mounting style only  WCT SENSORS Choose 4 in alphabetical order, except N last) A Graphite contacting conductivity B 316SS contacting conductivity C Electrodeless conductivity*** D High pressure contacting conductivity for Makeup water, threaded mounting adapter F Flat surface WEL pH, No ATC G High pressure pH, No ATC* H Rod Style WEL ORP I Flat surface WEL ORP J High pressure ORP* K Free Chlorine, 20 ppm, extended pH range membrane-style* L Chlorine Dioxide 0-20 ppm mebrane-style** M Little Dipper 2, 0-200 ppb PTSA** (Analog) N No Sensor P Pyxis PTSA** (Analog) S Disinfection, membrane-style, No Sensor T Pyxis Tagged Polymer (Analog) U Pyxis PTSA + Tagged Polymer (2 Analog) V Flat surface WEL ORP, 4-20 mA (Analog) W Rod Style WEL ORP, 4-20 mA (Analog) If a high pressure manifold for H is selected, only Hi P Sensors and Makeup available. * Dipper, Pyxis, Chlorine, ClO2, Disinfection Sensors NOT		
N No Sensor X Dual low presure manifold** Order 102029 or 102963 electrodes separately. These sensors are allowed with high pressure manifold sensor mounting *Order WEL electrode(s) and Preamplifier housing(s) separately, for L or P mounting style only  WCT SENSORS Choose 4 in alphabetical order, except N last)  A Graphite contacting conductivity  B 316SS contacting conductivity  C Electrodeless conductivity***  D High pressure contacting conductivity for Makeup water, threaded mounting adapter  F Flat surface WEL pH, No ATC  G High pressure pH, No ATC*  H Rod Style WEL ORP  I Flat surface WEL ORP  J High pressure ORP*  K Free Chlorine, 20 ppm, extended pH range membrane-style*  L Chlorine Dioxide 0-20 ppm mebrane-style**  M Little Dipper 2, 0-200 ppb PTSA** (Analog)  N No Sensor  P Pyxis PTSA** (Analog)  S Disinfection, membrane-style, No Sensor  T Pyxis Tagged Polymer (Analog)  V Flat surface WEL ORP, 4-20 mA (Analog)  W Rod Style WEL ORP, 4-20 mA (Analog)  If a high pressure manifold for H is selected, only Hi P Sensors and Makeup available.  * Dipper, Pyxis, Chlorine, ClO2, Disinfection Sensors NOT		
The Dual low presure manifold**  Order 102029 or 102963 electrodes separately. These sensors are allowed with high pressure manifold sensor mounting *Order WEL electrode(s) and Preamplifier housing(s) separately, for L or P mounting style only  WCT SENSORS  Choose 4 in alphabetical order, except N last)  A Graphite contacting conductivity  B 316SS contacting conductivity  C Electrodeless conductivity***  D High pressure contacting conductivity for Makeup water, threaded mounting adapter  F Flat surface WEL pH, No ATC  G High pressure pH, No ATC*  H Rod Style WEL ORP  J High pressure ORP*  K Free Chlorine, 20 ppm, extended pH range membrane-style*  L Chlorine Dioxide 0-20 ppm mebrane-style**  M Little Dipper 2, 0-200 ppb PTSA** (Analog)  N No Sensor  P Pyxis PTSA** (Analog)  S Disinfection, membrane-style, No Sensor  T Pyxis Tagged Polymer (Analog)  U Pyxis PTSA + Tagged Polymer (2 Analog)  V Flat surface WEL ORP, 4-20 mA (Analog)  W Rod Style WEL ORP, 4-20 mA (Analog)  If a high pressure manifold for H is selected, only Hi P Sensors and Makeup available.  * Dipper, Pyxis, Chlorine, ClO2, Disinfection Sensors NOT		
Order 102029 or 102963 electrodes separately. These sensors are allowed with high pressure manifold sensor mounting *Order WEL electrode(s) and Preamplifier housing(s) separately, for L or P mounting style only  WCT SENSORS Choose 4 in alphabetical order, except N last)  A Graphite contacting conductivity  B 316SS contacting conductivity  C Electrodeless conductivity***  D High pressure contacting conductivity for Makeup water, threaded mounting adapter  F Flat surface WEL pH, No ATC  G High pressure pH, No ATC*  H Rod Style WEL ORP  J High pressure ORP*  K Free Chlorine, 20 ppm, extended pH range membrane-style*  L Chlorine Dioxide 0-20 ppm mebrane-style**  M Little Dipper 2, 0-200 ppb PTSA** (Analog)  N No Sensor  P Pyxis PTSA** (Analog)  S Disinfection, membrane-style, No Sensor  T Pyxis Tagged Polymer (Analog)  U Pyxis PTSA + Tagged Polymer (2 Analog)  V Flat surface WEL ORP, 4-20 mA (Analog)  X Flat surface WEL ORP, 4-20 mA (Analog)  If a high pressure manifold for H is selected, only Hi P Sensors and Makeup available.  * Dipper, Pyxis, Chlorine, ClO2, Disinfection Sensors NOT		
allowed with high pressure manifold sensor mounting *Order WEL electrode(s) and Preamplifier housing(s) separately, for L or P mounting style only  WCT SENSORS Choose 4 in alphabetical order, except N last)  A Graphite contacting conductivity  B 316SS contacting conductivity  C Electrodeless conductivity***  D High pressure contacting conductivity for Makeup water, threaded mounting adapter  F Flat surface WEL pH, No ATC  G High pressure pH, No ATC*  H Rod Style WEL ORP  I Flat surface WEL ORP  J High pressure ORP*  K Free Chlorine, 20 ppm, extended pH range membrane-style*  L Chlorine Dioxide 0-20 ppm mebrane-style**  M Little Dipper 2, 0-200 ppb PTSA** (Analog)  N No Sensor  P Pyxis PTSA** (Analog)  S Disinfection, membrane-style, No Sensor  T Pyxis Tagged Polymer (Analog)  U Pyxis PTSA + Tagged Polymer (2 Analog)  V Flat surface WEL ORP, 4-20 mA (Analog)  K Flat surface WEL ORP, 4-20 mA (Analog)  If a high pressure manifold for H is selected, only Hi P Sensors and Makeup available.  * Dipper, Pyxis, Chlorine, ClO2, Disinfection Sensors NOT		
A Graphite contacting conductivity  B 316SS contacting conductivity  C Electrodeless conductivity***  D High pressure contacting conductivity*  E Graphite contacting conductivity for Makeup water, threaded mounting adapter  F Flat surface WEL pH, No ATC  G High pressure pH, No ATC*  H Rod Style WEL ORP  I Flat surface WEL ORP  J High pressure ORP*  K Free Chlorine, 20 ppm, extended pH range membrane-style*  L Chlorine Dioxide 0-20 ppm mebrane-style**  M Little Dipper 2, 0-200 ppb PTSA** (Analog)  N No Sensor  P Pyxis PTSA** (Analog)  S Disinfection, membrane-style, No Sensor  T Pyxis Tagged Polymer (Analog)  U Pyxis PTSA + Tagged Polymer (2 Analog)  V Flat surface WEL DRP, 4-20 mA (Analog)  X Flat surface WEL ORP, 4-20 mA (Analog)  If a high pressure manifold for H is selected, only Hi P Sensors and Makeup available.  * Dipper, Pyxis, Chlorine, ClO2, Disinfection Sensors NOT	*Orde for L <b>VCT</b>	r WEL electrode(s) and Preamplifier housing(s) separately, or P mounting style only  SENSORS
B 316SS contacting conductivity C Electrodeless conductivity*** D High pressure contacting conductivity* E Graphite contacting conductivity for Makeup water, threaded mounting adapter F Flat surface WEL pH, No ATC G High pressure pH, No ATC* H Rod Style WEL ORP I Flat surface WEL ORP J High pressure ORP* K Free Chlorine, 20 ppm, extended pH range membrane-style* L Chlorine Dioxide 0-20 ppm mebrane-style** M Little Dipper 2, 0-200 ppb PTSA** (Analog) N No Sensor P Pyxis PTSA** (Analog) S Disinfection, membrane-style, No Sensor T Pyxis Tagged Polymer (Analog) U Pyxis PTSA + Tagged Polymer (2 Analog) V Flat surface WEL pH, 4-20 mA (Analog) W Rod Style WEL ORP, 4-20 mA (Analog) If a high pressure manifold for H is selected, only Hi P Sensors and Makeup available. * Dipper, Pyxis, Chlorine, ClO2, Disinfection Sensors NOT		
C Electrodeless conductivity***  D High pressure contacting conductivity*  E Graphite contacting conductivity for Makeup water, threaded mounting adapter  F Flat surface WEL pH, No ATC  G High pressure pH, No ATC*  H Rod Style WEL ORP  I Flat surface WEL ORP  J High pressure ORP*  K Free Chlorine, 20 ppm, extended pH range membrane-style*  L Chlorine Dioxide 0-20 ppm mebrane-style**  M Little Dipper 2, 0-200 ppb PTSA** (Analog)  N No Sensor  P Pyxis PTSA** (Analog)  S Disinfection, membrane-style, No Sensor  T Pyxis Tagged Polymer (Analog)  U Pyxis PTSA + Tagged Polymer (2 Analog)  V Flat surface WEL pH, 4-20 mA (Analog)  W Rod Style WEL ORP, 4-20 mA (Analog)  X Flat surface WEL ORP, 4-20 mA (Analog)  If a high pressure manifold for H is selected, only Hi P Sensors and Makeup available.  * Dipper, Pyxis, Chlorine, ClO2, Disinfection Sensors NOT		
<ul> <li>B High pressure contacting conductivity*</li> <li>E Graphite contacting conductivity for Makeup water, threaded mounting adapter</li> <li>F Flat surface WEL pH, No ATC</li> <li>G High pressure pH, No ATC*</li> <li>H Rod Style WEL ORP</li> <li>I Flat surface WEL ORP</li> <li>J High pressure ORP*</li> <li>K Free Chlorine, 20 ppm, extended pH range membrane-style*</li> <li>L Chlorine Dioxide 0-20 ppm mebrane-style**</li> <li>M Little Dipper 2, 0-200 ppb PTSA** (Analog)</li> <li>N No Sensor</li> <li>P Pyxis PTSA** (Analog)</li> <li>S Disinfection, membrane-style, No Sensor</li> <li>T Pyxis Tagged Polymer (Analog)</li> <li>V Flat surface WEL pH, 4-20 mA (Analog)</li> <li>W Rod Style WEL ORP, 4-20 mA (Analog)</li> <li>X Flat surface WEL ORP, 4-20 mA (Analog)</li> <li>If a high pressure manifold for H is selected, only Hi P Sensors and Makeup available.</li> <li>* Dipper, Pyxis, Chlorine, ClO2, Disinfection Sensors NOT</li> </ul>		,
F Flat surface WEL pH, No ATC  G High pressure pH, No ATC*  H Rod Style WEL ORP  I Flat surface WEL DRP  J High pressure ORP*  K Free Chlorine, 20 ppm, extended pH range membrane-style*  L Chlorine Dioxide 0-20 ppm mebrane-style**  M Little Dipper 2, 0-200 ppb PTSA** (Analog)  N No Sensor  P Pyxis PTSA** (Analog)  S Disinfection, membrane-style, No Sensor  T Pyxis Tagged Polymer (Analog)  V Flat surface WEL DRP, 4-20 mA (Analog)  W Rod Style WEL ORP, 4-20 mA (Analog)  If a high pressure manifold for H is selected, only Hi P Sensors and Makeup available.  * Dipper, Pyxis, Chlorine, ClO2, Disinfection Sensors NOT	С	-
F Flat surface WEL pH, No ATC  G High pressure pH, No ATC*  H Rod Style WEL ORP  I Flat surface WEL ORP  J High pressure ORP*  K Free Chlorine, 20 ppm, extended pH range membrane-style*  L Chlorine Dioxide 0-20 ppm mebrane-style**  M Little Dipper 2, 0-200 ppb PTSA** (Analog)  N No Sensor  P Pyxis PTSA** (Analog)  S Disinfection, membrane-style, No Sensor  T Pyxis Tagged Polymer (Analog)  U Pyxis PTSA + Tagged Polymer (2 Analog)  V Flat surface WEL pH, 4-20 mA (Analog)  W Rod Style WEL ORP, 4-20 mA (Analog)  If a high pressure manifold for H is selected, only Hi P Sensors and Makeup available.  * Dipper, Pyxis, Chlorine, ClO2, Disinfection Sensors NOT	D	
<ul> <li>G High pressure pH, No ATC*</li> <li>H Rod Style WEL ORP</li> <li>I Flat surface WEL ORP</li> <li>J High pressure ORP*</li> <li>K Free Chlorine, 20 ppm, extended pH range membrane-style*</li> <li>L Chlorine Dioxide 0-20 ppm mebrane-style**</li> <li>M Little Dipper 2, 0-200 ppb PTSA** (Analog)</li> <li>N No Sensor</li> <li>P Pyxis PTSA** (Analog)</li> <li>S Disinfection, membrane-style, No Sensor</li> <li>T Pyxis Tagged Polymer (Analog)</li> <li>U Pyxis PTSA + Tagged Polymer (2 Analog)</li> <li>V Flat surface WEL pH, 4-20 mA (Analog)</li> <li>W Rod Style WEL ORP, 4-20 mA (Analog)</li> <li>X Flat surface WEL ORP, 4-20 mA (Analog)</li> <li>If a high pressure manifold for H is selected, only Hi P Sensors and Makeup available.</li> <li>* Dipper, Pyxis, Chlorine, ClO2, Disinfection Sensors NOT</li> </ul>	E	mounting adapter
H Rod Style WEL ORP I Flat surface WEL ORP J High pressure ORP* K Free Chlorine, 20 ppm, extended pH range membrane-style* L Chlorine Dioxide 0-20 ppm mebrane-style** M Little Dipper 2, 0-200 ppb PTSA** (Analog) N No Sensor P Pyxis PTSA** (Analog) S Disinfection, membrane-style, No Sensor T Pyxis Tagged Polymer (Analog) U Pyxis PTSA + Tagged Polymer (2 Analog) V Flat surface WEL pH, 4-20 mA (Analog) W Rod Style WEL ORP, 4-20 mA (Analog) X Flat surface WEL ORP, 4-20 mA (Analog) If a high pressure manifold for H is selected, only Hi P Sensors and Makeup available. * Dipper, Pyxis, Chlorine, ClO2, Disinfection Sensors NOT	F	
I Flat surface WEL ORP  J High pressure ORP*  K Free Chlorine, 20 ppm, extended pH range membrane-style*  L Chlorine Dioxide 0-20 ppm mebrane-style**  M Little Dipper 2, 0-200 ppb PTSA** (Analog)  N No Sensor  P Pyxis PTSA** (Analog)  S Disinfection, membrane-style, No Sensor  T Pyxis Tagged Polymer (Analog)  U Pyxis PTSA + Tagged Polymer (2 Analog)  V Flat surface WEL pH, 4-20 mA (Analog)  W Rod Style WEL ORP, 4-20 mA (Analog)  X Flat surface WEL ORP, 4-20 mA (Analog)  If a high pressure manifold for H is selected, only Hi P Sensors and Makeup available.  * Dipper, Pyxis, Chlorine, ClO2, Disinfection Sensors NOT	G	
J High pressure ORP*  K Free Chlorine, 20 ppm, extended pH range membrane-style*  L Chlorine Dioxide 0-20 ppm mebrane-style**  M Little Dipper 2, 0-200 ppb PTSA** (Analog)  N No Sensor  P Pyxis PTSA** (Analog)  S Disinfection, membrane-style, No Sensor  T Pyxis Tagged Polymer (Analog)  U Pyxis PTSA + Tagged Polymer (2 Analog)  V Flat surface WEL pH, 4-20 mA (Analog)  W Rod Style WEL ORP, 4-20 mA (Analog)  X Flat surface WEL ORP, 4-20 mA (Analog)  If a high pressure manifold for H is selected, only Hi P Sensors and Makeup available.  * Dipper, Pyxis, Chlorine, ClO2, Disinfection Sensors NOT	Н	
<ul> <li>K Free Chlorine, 20 ppm, extended pH range membrane-style*</li> <li>L Chlorine Dioxide 0-20 ppm mebrane-style**</li> <li>M Little Dipper 2, 0-200 ppb PTSA** (Analog)</li> <li>N No Sensor</li> <li>P Pyxis PTSA** (Analog)</li> <li>S Disinfection, membrane-style, No Sensor</li> <li>T Pyxis Tagged Polymer (Analog)</li> <li>U Pyxis PTSA + Tagged Polymer (2 Analog)</li> <li>V Flat surface WEL pH, 4-20 mA (Analog)</li> <li>W Rod Style WEL ORP, 4-20 mA (Analog)</li> <li>X Flat surface WEL ORP, 4-20 mA (Analog)</li> <li>If a high pressure manifold for H is selected, only Hi P Sensors and Makeup available.</li> <li>** Dipper, Pyxis, Chlorine, ClO2, Disinfection Sensors NOT</li> </ul>	ı	Flat surface WEL ORP
<ul> <li>L Chlorine Dioxide 0-20 ppm mebrane-style**</li> <li>M Little Dipper 2, 0-200 ppb PTSA** (Analog)</li> <li>N No Sensor</li> <li>P Pyxis PTSA** (Analog)</li> <li>S Disinfection, membrane-style, No Sensor</li> <li>T Pyxis Tagged Polymer (Analog)</li> <li>U Pyxis PTSA + Tagged Polymer (2 Analog)</li> <li>V Flat surface WEL pH, 4-20 mA (Analog)</li> <li>W Rod Style WEL ORP, 4-20 mA (Analog)</li> <li>X Flat surface WEL ORP, 4-20 mA (Analog)</li> <li>If a high pressure manifold for H is selected, only Hi P Sensors and Makeup available.</li> <li>** Dipper, Pyxis, Chlorine, ClO2, Disinfection Sensors NOT</li> </ul>	J	3 1
<ul> <li>M Little Dipper 2, 0-200 ppb PTSA** (Analog)</li> <li>N No Sensor</li> <li>P Pyxis PTSA** (Analog)</li> <li>S Disinfection, membrane-style, No Sensor</li> <li>T Pyxis Tagged Polymer (Analog)</li> <li>U Pyxis PTSA + Tagged Polymer (2 Analog)</li> <li>V Flat surface WEL pH, 4-20 mA (Analog)</li> <li>W Rod Style WEL ORP, 4-20 mA (Analog)</li> <li>X Flat surface WEL ORP, 4-20 mA (Analog)</li> <li>If a high pressure manifold for H is selected, only Hi P Sensors and Makeup available.</li> <li>** Dipper, Pyxis, Chlorine, ClO2, Disinfection Sensors NOT</li> </ul>	K	Free Chlorine, 20 ppm, extended pH range membrane-style*
<ul> <li>N No Sensor</li> <li>P Pyxis PTSA** (Analog)</li> <li>S Disinfection, membrane-style, No Sensor</li> <li>T Pyxis Tagged Polymer (Analog)</li> <li>U Pyxis PTSA + Tagged Polymer (2 Analog)</li> <li>V Flat surface WEL pH, 4-20 mA (Analog)</li> <li>W Rod Style WEL ORP, 4-20 mA (Analog)</li> <li>X Flat surface WEL ORP, 4-20 mA (Analog)</li> <li>If a high pressure manifold for H is selected, only Hi P Sensors and Makeup available.</li> <li>* Dipper, Pyxis, Chlorine, ClO2, Disinfection Sensors NOT</li> </ul>	L	
P Pyxis PTSA** (Analog)  S Disinfection, membrane-style, No Sensor  T Pyxis Tagged Polymer (Analog)  U Pyxis PTSA + Tagged Polymer (2 Analog)  V Flat surface WEL pH, 4-20 mA (Analog)  W Rod Style WEL ORP, 4-20 mA (Analog)  X Flat surface WEL ORP, 4-20 mA (Analog)  If a high pressure manifold for H is selected, only Hi P Sensors and Makeup available.  * Dipper, Pyxis, Chlorine, ClO2, Disinfection Sensors NOT	M	Little Dipper 2, 0-200 ppb PTSA** (Analog)
S Disinfection, membrane-style, No Sensor  T Pyxis Tagged Polymer (Analog)  U Pyxis PTSA + Tagged Polymer (2 Analog)  V Flat surface WEL pH, 4-20 mA (Analog)  W Rod Style WEL ORP, 4-20 mA (Analog)  X Flat surface WEL ORP, 4-20 mA (Analog)  If a high pressure manifold for H is selected, only Hi P Sensors and Makeup available.  ** Dipper, Pyxis, Chlorine, ClO2, Disinfection Sensors NOT	N	No Sensor
<ul> <li>T Pyxis Tagged Polymer (Analog)</li> <li>U Pyxis PTSA + Tagged Polymer (2 Analog)</li> <li>V Flat surface WEL pH, 4-20 mA (Analog)</li> <li>W Rod Style WEL ORP, 4-20 mA (Analog)</li> <li>X Flat surface WEL ORP, 4-20 mA (Analog)</li> <li>If a high pressure manifold for H is selected, only Hi P Sensors and Makeup available.</li> <li>* Dipper, Pyxis, Chlorine, ClO2, Disinfection Sensors NOT</li> </ul>	Р	Pyxis PTSA** (Analog)
U Pyxis PTSA + Tagged Polymer (2 Analog) V Flat surface WEL pH, 4-20 mA (Analog) W Rod Style WEL ORP, 4-20 mA (Analog) X Flat surface WEL ORP, 4-20 mA (Analog) If a high pressure manifold for H is selected, only Hi P Sensors and Makeup available.  Dipper, Pyxis, Chlorine, ClO2, Disinfection Sensors NOT	S	Disinfection, membrane-style, No Sensor
<ul> <li>V Flat surface WEL pH, 4-20 mA (Analog)</li> <li>W Rod Style WEL ORP, 4-20 mA (Analog)</li> <li>X Flat surface WEL ORP, 4-20 mA (Analog)</li> <li>If a high pressure manifold for H is selected, only Hi P Sensors and Makeup available.</li> <li>The property of the property of</li></ul>	Т	Pyxis Tagged Polymer (Analog)
W Rod Style WEL ORP, 4-20 mA (Analog)  X Flat surface WEL ORP, 4-20 mA (Analog)  If a high pressure manifold for H is selected, only Hi P Sensors and Makeup available.  ** Dipper, Pyxis, Chlorine, ClO2, Disinfection Sensors NOT	U	Pyxis PTSA + Tagged Polymer (2 Analog)
X Flat surface WEL ORP, 4-20 mA (Analog)  If a high pressure manifold for H is selected, only Hi P Sensors and Makeup available.  * Dipper, Pyxis, Chlorine, ClO2, Disinfection Sensors NOT	V	Flat surface WEL pH, 4-20 mA (Analog)
If a high pressure manifold for H is selected, only Hi P Sensors and Makeup available.  * Dipper, Pyxis, Chlorine, ClO2, Disinfection Sensors NOT	W	Rod Style WEL ORP, 4-20 mA (Analog)
and Makeup available.  * Dipper, Pyxis, Chlorine, ClO2, Disinfection Sensors NOT	X	Flat surface WEL ORP, 4-20 mA (Analog)
* Dipper, Pyxis, Chlorine, CIO2, Disinfection Sensors NOT available with Submersion mounting.		

	SENSORS (Choose 2 in alphabetical order)
Α	Free chlorine, 0-20 ppm
В	CIO2, 0-20 ppm
С	Ozone, 0-20 ppm
D	PAA, 0-2000 ppm
Е	Extended pH range free chlorine, 0-20 ppm
F	Total chlorine, 0-20 ppm
G	Peroxide, 0-2000 ppm
Н	Stabilized Bromine, 0-20 ppm
ı	Chlorite, 0-2 ppm
J	Chlorine, for use in absence of chlorine, 0-2 ppm
N	No Sensor
Х	DIS membrane-style manifold plus pH/ORP/cooling tower
	conductivity tee*
*Order	conductivity tee* disinfection sensor and WEL electrode and Preamplifier ng or cooling tower conductivity sensor separately, for mounting style only
*Order housi L or F	disinfection sensor and WEL electrode and Preamplifier ng or cooling tower conductivity sensor separately, for
*Order housi L or F	disinfection sensor and WEL electrode and Preamplifier ng or cooling tower conductivity sensor separately, for mounting style only
*Order housi L or F	disinfection sensor and WEL electrode and Preamplifier ng or cooling tower conductivity sensor separately, for mounting style only  SENSORS (Choose 2 in alphabetical order)
*Order housi L or F WCN A	disinfection sensor and WEL electrode and Preamplifier ng or cooling tower conductivity sensor separately, for mounting style only  SENSORS (Choose 2 in alphabetical order)  PEEK electrodeless conductivity, 20 ft cable
*Order housi L or F WCN A B	disinfection sensor and WEL electrode and Preamplifier ng or cooling tower conductivity sensor separately, for mounting style only  SENSORS (Choose 2 in alphabetical order)  PEEK electrodeless conductivity, 20 ft cable  CPVC electrodeless conductivity, 20 ft cable
*Order housi L or F WCN A B	disinfection sensor and WEL electrode and Preamplifier ng or cooling tower conductivity sensor separately, for mounting style only  SENSORS (Choose 2 in alphabetical order)  PEEK electrodeless conductivity, 20 ft cable  CPVC electrodeless conductivity, 20 ft cable  Contacting conductivity, 1.0 cell constant, 100 psi, 10 ft cable
*Order housi L or F	disinfection sensor and WEL electrode and Preamplifier ng or cooling tower conductivity sensor separately, for mounting style only  SENSORS (Choose 2 in alphabetical order)  PEEK electrodeless conductivity, 20 ft cable  CPVC electrodeless conductivity, 20 ft cable  Contacting conductivity, 1.0 cell constant, 100 psi, 10 ft cable  Contacting conductivity, 0.1 cell constant, 100 psi, 10 ft cable
*Order housi L or F	disinfection sensor and WEL electrode and Preamplifier ng or cooling tower conductivity sensor separately, for mounting style only  SENSORS (Choose 2 in alphabetical order)  PEEK electrodeless conductivity, 20 ft cable  CPVC electrodeless conductivity, 20 ft cable  Contacting conductivity, 1.0 cell constant, 100 psi, 10 ft cable  Contacting conductivity, 0.1 cell constant, 100 psi, 10 ft cable  Contacting conductivity, 10.0 cell constant, 100 psi, 10 ft cable  Contacting conductivity, 0.01 cell constant, 100 psi, 10 ft cable
*Order housi L or F	disinfection sensor and WEL electrode and Preamplifier ng or cooling tower conductivity sensor separately, for mounting style only  SENSORS (Choose 2 in alphabetical order)  PEEK electrodeless conductivity, 20 ft cable  CPVC electrodeless conductivity, 20 ft cable  Contacting conductivity, 1.0 cell constant, 100 psi, 10 ft cable  Contacting conductivity, 0.1 cell constant, 100 psi, 10 ft cable  Contacting conductivity, 10.0 cell constant, 100 psi, 10 ft cable

\*Requires "A" Sensor Input, will not work with the "C" combination board

Contacting conductivity, 0.01 cell constant, 200 psi,10 ft cable

WBL	SENSORS (Choose 2 in alphabetical order)
Α	Boiler Sensor with ATC, 250 psi, 1.0 cell constant, 20 ft. cable
В	Boiler Sensor without ATC, 250 psi,
D	1.0 cell constant, 20 ft. cable
С	Condensate Sensor with ATC, 200 psi, 0.1 cell constant,
C	10 ft. cable
D	Boiler Sensor with ATC, 250 psi, 10 cell constant, 20 ft. cable
N	No Sensor
WPD	SENSORS (Choose 1)

Free Chlorine (2 Analog) В Chlorine Dioxide (2 Analog) Ν No Sensor

J Ν

No Sensor

# Cloud-based water treatment management software tool that amplifies the value of Walchem controllers



#### **Key Benefits**

Real-Time Access to Your Process Mobile Device Friendly Alarm Notification with Escalation Data Graphing and Storage



#### **Customer + Facilities Management**

- Full management of customers and their facilities to access the information you need as quickly as possible
- Flag priority customers and facilities for quick access to help plan your upcoming work week

#### **Process Monitoring + Control**

- Anywhere access to customer's real-time controller data
- Link directly to LiveConnect to make changes on your controllers remotely





#### **Data Management + Visualizations**

- Assess key parameters at-a-glance with customizable dashboard
- Easy-access to alarms organized by priority levels with acknowledgment features
- Bookmark customers, facilities and controllers for a user-customized dashboard experience
- Visualize recent and historical controller data trends on easy-to-read, interactive graphs
- Compare graphs across multiple controller channels
- Access historical data and export your graphs to PDF and CSV file for your reporting needs

#### **Alarms + Custom Notifications**

- Manage workflow by notifying workers of triggered alarms
- Customize the escalation process including first party notified
- Notify two unique groups of users
- Manage alarm settings by controller channel
- Set alarm levels to quickly identify the most critical issues
- Alarm email summaries





#### **Team Management**

- Create admin, technician, and view-only user roles
- Set custom visibility permissions for users so they only see the customers they need to access

#### SENSORS + ACCESSORIES

#### High quality accessories for cooling tower, boiler, potable water, and wastewater applications

Carefully designed accessories and selected for compatibility with our pumps and controllers to enable our customers to provide a complete system solution. Here is just a sampling of the sensors and accessories available from Walchem:

#### **Disinfection Sensors**

Amperometric disinfection sensors offer a cost effective and reliable solution to your disinfection control requirements. We offer sensors, in varying ranges of concentration, for free chlorine/bromine, total chlorine, chlorine dioxide, ozone, peracetic acid and hydrogen peroxide. Whether the application is cooling tower, food and beverage, drinking water, wastewater or swimming pool, these sensors are the ideal solution.

#### **Fluorometers**

The Turner Little Dipper 2 and Pyxis in-line fluorometers are rugged, 24/7 sampling devices that provide maximum performance, minimal maintenance and solid state reliability. They can be used with data collection systems to



monitor and control the level of treatment chemicals for cooling tower and boiler applications. The handheld Turner Little Dipper is a small, lightweight and highly durable fluorometer ideal for quick measurements in the field.

## Contacting Conductivity Sensors

Contacting conductivity sensors are ideal for use in cooling towers and boilers, reverse osmosis equipment, and other non-oily applications.

A variety of cell constants are available to handle a range of conductivities.



#### **pH/ORP Sensors**

Cost-effective differential pH/ORP electrodes for industrial and municipal applications.



#### **ABOUT US**

Walchem integrates its advanced sensing, instrumentation, fluid pumping and communications technologies to deliver reliable and innovative solutions to the global water treatment market. Our in-house engineering is driven by quality, technology and innovation. For more information on the entire Walchem product line, visit: **walchem.com** 



### **Electrodeless Conductivity Sensors**

Electrodeless conductivity sensors may be installed in a variety of very harsh chemical control applications, including oily cleaner baths, chromates, rinse tanks, fume scrubbers and other concentrated chemicals up to a conductivity of 1000 mS/cm (range varies with solution temperature).

#### **Water Meters**

WFM Series water meters have earned a reputation for design simplicity, wide range of applications and accuracy in low-quality water. The WFM Series uses the widely recognized multi-jet principle, which has been accepted as an international standard for many years. These meters are available with either a two-wire reed switch, or a solid state, three-wire Hall effect sensor.

#### **Metering Pumps**

The E-Class is the most innovative and comprehensive metering pump product line in the world. Over 60 years of pump experience and a commitment to superior mechanical design has led to development of many industry firsts, including 360 stroke-per-minute technology, and the world's highest capacity solenoid metering pumps.



#### **Accessories**

To complete your system, Walchem provides high quality accessories that are required for cooling tower, boiler, potable water, and wastewater applications. All of Walchem's accessories are carefully designed and selected for compatibility with our pumps and controllers to enable our customers to provide a complete system solution.



ISO 9001 registered company P/N 180904.E November 2023

